## **Techmatic Window Shade**



Specifications Please check all appropriate selections and attach room schedule with verified dimensions. Fabric Series: Color Name / Number: black, white or brown. Never needs adjusting. Patent Pending. Openness Factor: HEM BAR: Kiln-Dried Hard Maple or Aluminum Slat in Heat Sealed Hem. Please see Draper's Fabric Options page for fabric colors and specifications. Select Bead Chain Type Steel Chain with roller mounting bracket. Installs to face, ceiling, or jamb. ☐ Stainless Steel (standard) Black Steel □ White Steel Polyester Chain □ Bronze □ White Black □ Ivorv □ Grev **Select Cord Tension Device** 3/8" w x 37/8". 'P'-Clip Cord Tension Device (standard) exposed fasteners. WCMA Compliant Spring Loaded Cord Tension Device (see Child Safety Information, below) **Select Operator Color** □ Black □ White 5" x 53%" x .125" (127x136x3mm) with \(^1/8\) (22mm) tile support lip & removable bottom closure. "L" ANGLE: 3/4" x 1" x 12'3" (1.9x2.5x373cm); 1" x 23/4" x 16' (2.5x7x488cm) or cut to length. Select Operator Location "U" CHANNEL: 1" x 2½" x 16' (2.5x76x488cm) or cut to length.
"H" CHANNEL: 1" x 5" x 16' (2.5x12.7x488cm) or cut to length.
VINYL "L" ANGLE: 1½" x 3" x 8' (3.81x1.9x243.84cm) stock length only. Installed using adhesive. Right (standard) □ Left Select Hem Bar Style no less than 6" greater than window height. Maximum with approx. 72". Kiln-Dried Hard Maple Slat in Heat Sealed Hem (standard) Aluminum Select Hardware Please Note: Dimensions of rollers, operators and hardware at manufacturer's discretion. Universal Brackets □ Endcaps only □ Endcaps with Fascia Headbox ☐ Ceiling / Wall (Surface Headbox) □ Pocket Style □ Type "D" Pocket with Tile Lip (White only; not compatible with 3"roller) Standard Custom Headbox Universal **Brackets** □ With Ceiling Tile Lip □ Without Ceiling Tile Lip Closure Panel for Type "D" Pocket or Wall Clip □ 1 <sup>1</sup>/<sub>2</sub>" (recommended) □ 3" 5" (For Wall Clip and Custom Headbox Only) 2 1/4" "L", "U" or "H" Channels for Light Gap Reduction Aluminum 'L' Angle □ Vinyl 'L' Angle Metal Tube 11/4" Aluminum 'U' Channel Channel Liners Aluminum 'H' Channel Select Hardware Finish (does not apply to Type "D" or Pocket Headbox) Clear Anodized (standard) □ Black □ Ivorv White □ Bronze □ Custom (contact Draper) Child Safety Information **Endcap** ANSI/WCMA A100.1-2018 standard (developed by the Window Cover Coverings Manufacturer's Association and the Consumer Product Safety Commission) was established on December 15, 2018, to eliminate strangulation hazards for small children from hanging cords and chain loops. Maple Slat in Heat-Seamed Hem When dealer specifies that custom shades comply with ANSI/WCMA A100.1-2018, Draper provides a pre-installed Spring-Loaded Chain Tension Device (shown at right) for clutch-operated units. When properly installed, tension device prevents creation of a hazardous loop by maintaining tension on bead chain. If not installed properly, shade is partially inoperable. For more information, please see Draper's ANSI/WCMA A100.1-2018 compliance page: www.draperinc.com/windowshades/wcmacompliance.aspx



Draper, Inc. | 411 S. Pearl St. Spiceland, IN 47385 draperinc.com | 765.987.7999 | 800.238.7999 © 2019 All Rights Reserved | FORM: Techmatic\_Sub19 BEAD CHAIN CLUTCH OPERATOR: 10 lb. High carbon steel and molded fiberglass-reinforced polyester. Black or white in color. Bi-directional for mounting at right (standard) or left end of roller. Control loop, of any length, is a plastic or stainless steel bead chain. Stainless steel, standard. Polyester chain in ivory, grey,

ROLLERS: Size 1 1/4" dia. x .030 wall. Extruded aluminum. Roller assembly easily removable.

UNIVERSAL MOUNTING BRACKETS: Plated steel, with adequate projection to clear all window fixtures. Size small only: 15%". Brackets do not require additional adapters. White or black to match clutch color.

ENDCAPS: Optionally available for use with fascia. 1018 steel stamping. 31/4" w x 33/4" with fascia. Complete

ENDCAP COVERS: Plastic covers snap onto endcaps. Available in ivory, bronze, black or white to match

FASCIA: Optional "L" shaped cover of 6063-T5 extruded aluminum, .060 wall. Assembly snaps onto endcaps without exposed fasteners. Clear anodized finish (standard) or ivory, bronze, black or white powder coat. 3

SURFACE HEADBOX: Consists of fascia, "L" shaped back/top cover. Endcaps slide into extrusion without

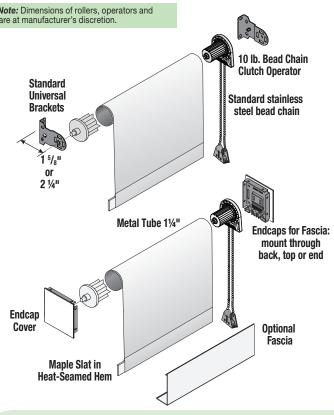
POCKET HEADBOX: Optional, for pocket installation, includes a "U" shaped back/top/front cover with removable bottom closure panel. SIZE: 37/se" x 3 15/se" (87x100mm).

TYPE "D" POCKET: Type "D" Shade Pocket, extruded aluminum, for perimeter installation. Accepts FlexShades installed with ceiling brackets. Finished in white paint.

DIMENSIONS: Shades to fit windows with maximum protection from light streaks. Finished length of shades

PATENT INFORMATION: available at www.draperinc.com/legal/patents

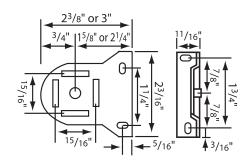
DOWNLOADABLE 3-PART SPECIFICATIONS: available at www.draperinc.com.



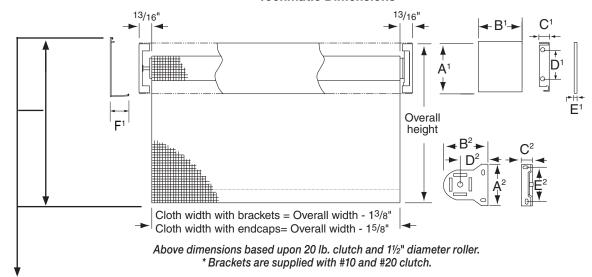
PROJECT:	
ARCHITECT:	
CONTRACTOR:	
SUPPLIER:	
DATE:	REVISED:

## **Techmatic Window Shade**

Universal Inside/Outside, Right/Left Ceiling/Wall Mounting Bracket Dimensions



## **Techmatic Dimensions**



When measuring shade height, remember to include endcaps and fascia or headbox.

	Headbox with Endcaps	Fascia with Endcaps		Brackets*
A¹	3 <sup>15</sup> / <sub>16</sub> "	3 <sup>7</sup> /8"	A <sup>2</sup>	2 <sup>3</sup> / <sub>16</sub> "
B <sup>1</sup>	3 <sup>7</sup> /16"	3 3/8"	B <sup>2</sup>	23/8"
C1	<sup>5</sup> /8"	<sup>5</sup> /8"	C <sup>2</sup>	<b>1</b> 1/16"
$\mathbf{D}^{1}$	2"	2"	$D^2$	1 <sup>5</sup> /8"
E1	<sup>1</sup> / <sub>16</sub> "	<sup>1</sup> / <sub>16</sub> "	E <sup>2</sup>	1 <sup>3</sup> / <sub>4</sub> "
F1	1 <sup>3</sup> /16"	1 <sup>3</sup> / <sub>16</sub> "	F <sup>2</sup>	N/A

(Fascia Overall Width includes plastic endcap covers)
(If endcap covers are to be excluded, notify Draper at time of quote or orer.)

## Headbox Styles

